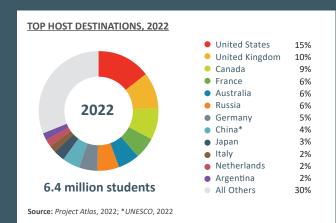
Global Mobility Trends





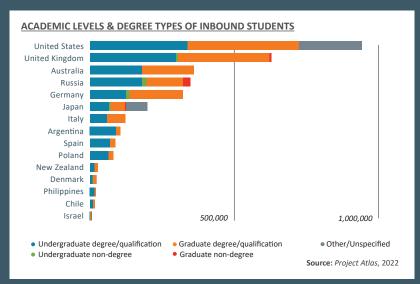
In 2020, **6.4 million** tertiary students worldwide had crossed a border to study, more than twice the number in 2007.

Source: OECD, 2022



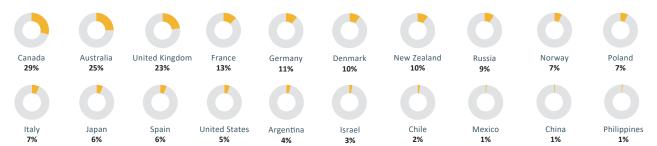
INBOUND STUDENTS IN SELECT COUNTRIES

	2021 Release	2022 Release	% Change		
United States	914,095	948,519	3.8%		
United Kingdom	601,205	633,910	5.4%		
Canada	256,455	552,580	115.5%		
France	370,052	364,756	-1.4%		
Australia	429,382	363,859	-15.3%		
Russia	395,263	351,127	-11.2%		
Germany	319,902	324,729	1.5%		
China**	*	221,653	*		
Japan	218,783	201,877	-7.7%		
Italy	112,010	125,470	12.0%		
Netherlands	103,708	115,068	11.0%		
Argentina	100,382	108,180	7.8%		
Spain	129,400	91,558	-29.2%		
Poland	82,194	84,689	3.0%		
Mexico	51,100	51,659	1.1%		
Sweden	39,589	33,298	-15.9%		
New Zealand	48,115	29,790	-38.1%		
Denmark	29,718	25,366	-14.6%		
Norway	*	22,540	*		
Philippines	14,566	22,247	52.7%		
Chile	13,388	18,993	41.9%		
Israel	9,852	8,389	-14.8%		
*Data not available	Source: <i>Project Atlas</i> , 2021 & 2022; ** <i>UNESCO</i> 20				



FIELD OF STUDY OF INBOUND STUDENTS IN SELECT COUNTRIES Argentina 42% 35% 23% Australia 45% 32% 22% Chile 58% 14% 27% Germany 34% 59% Israel 38% 15% 48% Italy 27% 27% 45% Japan 46% 33% New Zealand 8% Philippines 27% 28% 44% Poland Russia 36% 28% 36% United Kingdom 54% 16% 30% United States STEM Business & Management All Others Source: Project Atlas, 2022

INTERNATIONAL STUDENTS AS PERCENTAGE OF TOTAL HIGHER EDUCATION



Canada, Australia, and the United Kingdom host the largest shares of international students in comparison to their total higher education populations.

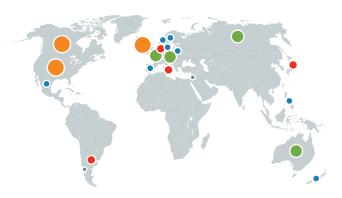
LEADING PLACES OF ORIGIN OF INTERNATIONAL STUDENTS BY HOST COUNTRY

UNITED STATES

China	290,086
India	199,182
South Korea	40,755
Canada	27,013
Vietnam	20,713

UNITED KINGDOM

China	150,720
India	82,260
Nigeria	22,320
United States	21,035
France	17 645



CANADA		AUSTRALIA		FRANCE		GERMANY	
India	217,410	China	152,715	Morocco	44,933	China	40,122
China	105,265	India	56,564	Algeria	29,333	India	28,542
France	26,630	Nepal	27,987	China	27,950	Syria	16,931
Iran	16,900	Vietnam	13,615	Italy	16,482	Austria	13,612
Vietnam	16,285	Indonesia	9,732	Senegal	14,566	Russia	10,573

RUSSIA		NETHERLANDS		JAPAN		ITALY	
Kazakhstan	62,358	Germany	24,534	China	94,063	China	16,754
China	39,939	Italy	7,190	Vietnam	38,592	Romania	11,624
Uzbekistan	39,825	Romania	5,648	Nepal	16,500	Albania	9,548
Turkmenistan	36,773	China	5,338	South Korea	13,652	Iran	6,338
Tajikistan	20,521	Belgium	4,797	Indonesia	5,065	India	6,221

ARGENTINA		SPAIN		POLAND		MEXICO	
Brazil	20,158	France	14,815	Ukraine	38,473	United States	21,781
Peru	15,434	Italy	9,706	Belarus	9,739	Colombia	2,041
Paraguay	10,606	Colombia	6,545	India	2,562	France	899
Bolivia	10,425	Ecuador	5,497	Turkey	1,973	Spain	539
Venezuela	9,727	Germany	4,367	China	1,609	Peru	431

NEW ZEALAND		SWEDEN		DENMARK		NORWAY	
China	11,880	Germany	3,108	Germany	2,810	Germany	2,230
India	5,905	India	2,140	Norway	2,479	Sweden	1,250
Vietnam	1,040	Finland	2,116	Slovakia	1,428	France	1,115
South Korea	820	China	2,089	Spain	1,403	Denmark	1,020
Malaysia	805	France	1,707	Poland	1,354	China	895

PHILIPPINES			CHIL	E	ISRAEL		
	India	16,013	Venezuela	4,328	United States	2,229	
	China	4,462	Peru	4,008	China	686	
	Nigeria	1,932	Colombia	3,481	India	512	
	South Korea	144	Ecuador	1,758	France	419	
	Thailand	137	Bolivia	1,322	Canada	232	

Total number of international students in host country:

● >500,000 ● 300,000-499,999 ● 100,00-299,999 ● 20,000-99,999 ● <20,000 or not a *Project Atlas* partner

Source: Project Atlas, 2022

PROJECT ATLAS DATA PARTNERS

Argentina: Minister of Education of Argentina

Australia: Australian Government Department of

Education and Training

Canada: Canadian Bureau for International Education **Chile:** Ministry of Education, Higher Education Division

China: China Scholarship Council

Denmark: Danish Agency for Higher Education **Finland:** Finnish National Agency for Education

France: CampusFrance

Germany: The German Academic Exchange Service

India: Association of Indian Universities

Israel: Council for Higher Education

Italy: Uni-Italia

Japan: Japan Student Services Organization

Mexico: National Association of Universities and

Higher Education Institutions

Netherlands: The Dutch Organisation for

Internationaisation in Education

New Zealand: New Zealand Ministry of Education **Norway:** Norwegian Agency for International

Cooperation and Quality Enhancement in Higher

Education

Poland: Polish National Agency for Academic

Exchange

Republic of the Philippines: Commission on Higher

Education

Russian Federation: Center for Sociological

Research, Ministry of Education and Science

South Africa: International Education Association of

South Africa

Spain: Spanish Service for the Internationalization of

Education

Sweden: Swedish Institute

United Kingdom: British Council

United States: Institute of International Education

PROJECT ATLAS RESEARCH PARTNERS

ANIE: African Network for Internationalization of

CIHE: Center of International Higher Education, Boston

College

IAU: International Association of Universities

OECD: Organization for Economic Co-operation and

Development

TECO-NY: Taipei Economic and Cultural Office in New

York

UIS: UNESCO Institute for Statistics

PROJECT ATLAS® was launched in 2001 by the INSTITUTE OF INTERNATIONAL EDUCATION. The initiative has been supported by the Ford Foundation, the Bureau of Educational and Cultural Affairs (ECA) of the United States Department of State, IIE, and country partners. The goal of this collaborative global project is to share accurate and timely data on student mobility at the higher education level, addressing the need for improved research comparability of academic mobility data. Project Atlas also helps strengthen data collection capacities worldwide through customized workshops and academic mobility assessment projects. For more on global student mobility data and associated research, please visit the Project Atlas website at https://www.iie.org/research-initiatives/project-atlas/.



