

CADFP Overview

1 665 Fellowships Awarded

192 Universities on the Continent

180 Alumni Fellowships

1 53 Cohort Fellowships

25 Multi-Institutional Fellowships

Top Hosting Institutions

| INSTITUTION | FELLOWS |
|--|---------|
| University of Ghana | 28 |
| University of Nairobi | 27 |
| Kwame Nkrumah University of Science and Technology | 24 |
| Makerere University | 23 |
| University of Ibadan | 19 |
| Kisii University | 18 |
| Stellenbosch University | 15 |
| University of Johannesburg | 15 |
| University of Lagos | 15 |
| University of Cape Coast | 15 |
| United States International University, Africa | 14 |
| Covenant University | 12 |
| University of Nigeria, Nsukka | 12 |
| Obafemi Awolowo University, Ile-Ife | 11 |
| University of Pretoria | 11 |
| University of Dar es Salaam | 10 |
| University of Port Harcourt | 10 |

192
HOST INSTITUTIONS

68% Public

32% Private

Host Countries Represented Among Fellowships Awarded



Other ARUA Universities

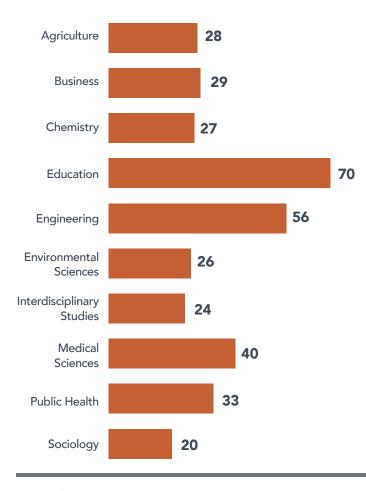
Ethiopia (9); Mauritius (1); Rwanda (5); Senegal (2)

Cost-Share Data for Selected Projects

Host institutions demonstrate commitment to project activities by offering cost share for Diaspora Fellow lodging and/or meals, and transportation.

| NUMBER OF PROJECTS FUNDED | HOST PROVIDED FUNDING FOR ALL CATEGORIES OF COST SHARE | HOST CONTRIBUTED TO AT LEAST ONE OF THREE CATEGORIES OF COST SHARE |
|------------------------------|--|--|
| 635 | 72% | 98% |

Top 10 Project Fields of Study



Top Diaspora Fellows' Home Institutions

| INSTITUTION | FELLOWS |
|--|---------|
| North Carolina Agricultural and Technical State University | 10 |
| University of Florida | 10 |
| Virginia State University | 10 |
| Florida A&M University | 9 |
| State University of New York, Oneonta | 8 |
| University of Alberta | 8 |
| University of Maryland, Eastern Shore | 8 |
| Missouri State University | 7 |
| Pennsylvania State University | 7 |
| St. Cloud State University | 7 |
| Texas Southern University | 7 |
| University of Georgia | 7 |
| Columbus State University | 6 |
| East Tennessee State University | 6 |
| Fayetteville State University | 6 |
| Illinois State University | 6 |
| Memorial University of Newfoundland | 6 |
| Michigan State University | 6 |
| University of Manitoba | 6 |
| University of North Carolina, Greensboro | 6 |
| University of Ottawa | 6 |

275 HO

HOME INSTITUTIONS

74% Public

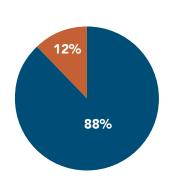
26%Private

10% HBCU

Diaspora Fellows' Home Country

■ United States

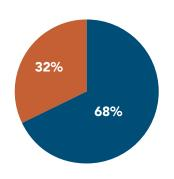
■ Canada



Diaspora Fellows' Gender

■ Male

■ Female



Average Length of Fellowship





28%



of fellowships awarded to projects outside of scholar's country of origin